Building Entry Wall

SPECIFICATIONS

1 Wall Graphic

Custom Full-Color Artwork, by Designer Digitally Printed Vinyl for Textured Wall V5 - w/ UV Matte Protective Overlaminate Heat + Roller applied to wall surface - Per manufacturer spec.

2 ID Letter

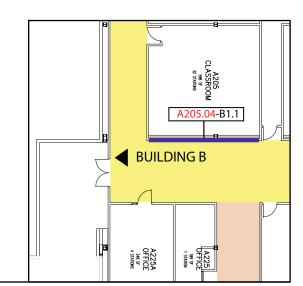
1/2" Thk. Cut Acrylic Letter 1st surface P95 frosted finish on face, 2nd Surface Backpainted - Paint P4 VHB + Silicone Tape Mount to Wall Surface

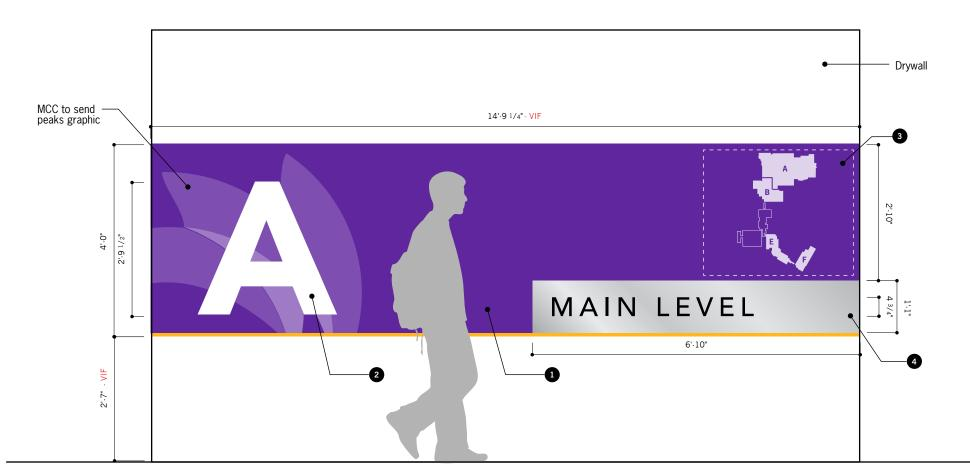
3 Graphic Panel

Custom Full-Color Artwork, by Designer Digitally Printed Vinyl on 1/4" Acrylic Panel V4 - w/ UV Matte Protective Overlaminate VHB + Silicone Tape Mount to Wall Surface

4 Level ID Panel

1/4" Thk. Acrylic Panel, Paint P3 All Surfaces w/ Cut + Applied Vinyl Lettering - Match V1 VHB + Silicone Tape Mount to Wall Surface





Building A Main Level Sign Location - A205.04 - B1.1

NOT AN EXACT ELEVATION Scale: 1/2" = 1'-0"



Building Entry Wall



SPECIFICATIONS

1 Wall Graphic

Custom Full-Color Artwork, by Designer Digitally Printed Vinyl for Textured Wall V5 - w/ UV Matte Protective Overlaminate Heat + Roller applied to wall surface - Per manufacturer spec.

2 ID Letter

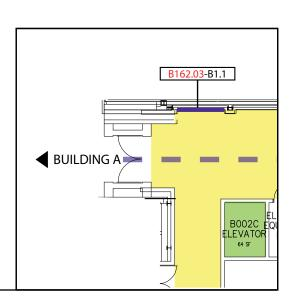
1/2" Thk. Cut Acrylic Letter 1st surface P95 frosted finish on face, 2nd Surface Backpainted - Paint P4 VHB + Silicone Tape Mount to Wall Surface

3 Graphic Panel

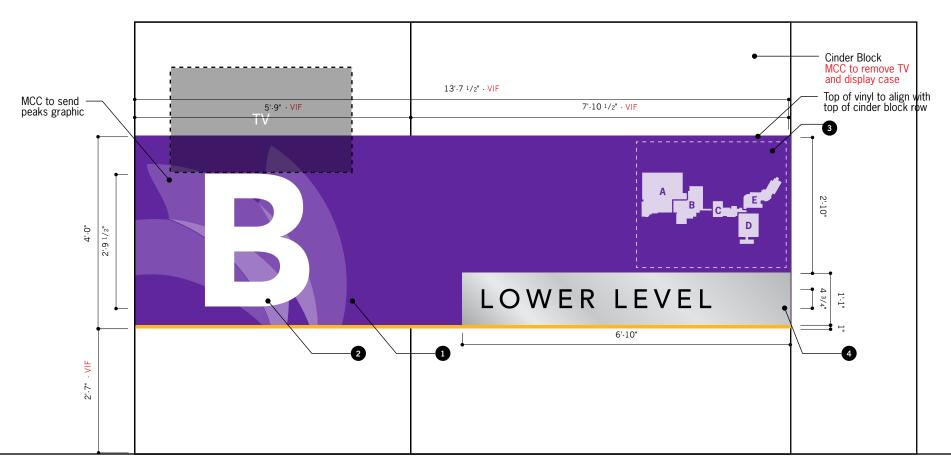
Custom Full-Color Artwork, by Designer Digitally Printed Vinyl on 1/4" Acrylic Panel V4 - w/ UV Matte Protective Overlaminate VHB + Silicone Tape Mount to Wall Surface

4 Level ID Panel

1/4" Thk. Acrylic Panel, Paint P3 All Surfaces w/ Cut + Applied Vinyl Lettering - Match V1 VHB + Silicone Tape Mount to Wall Surface







Building B Lower Level Sign Location - B162.03 - B1.1

NOT AN EXACT ELEVATION Scale: 1/2" = 1'-0"



Page

6.16

Building Entry Wall





SPECIFICATIONS

Wall Graphic

Custom Full-Color Artwork, by Designer Digitally Printed Vinyl for Textured Wall V5 - w/ UV Matte Protective Overlaminate Heat + Roller applied to wall surface - Per manufacturer spec.

2 ID Letter

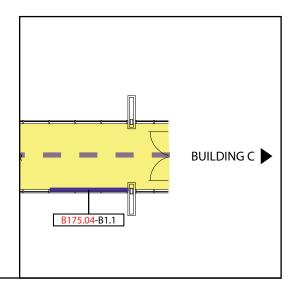
1/2" Thk. Cut Acrylic Letter 1st surface P95 frosted finish on face, 2nd Surface Backpainted - Paint P4 VHB + Silicone Tape Mount to Wall Surface

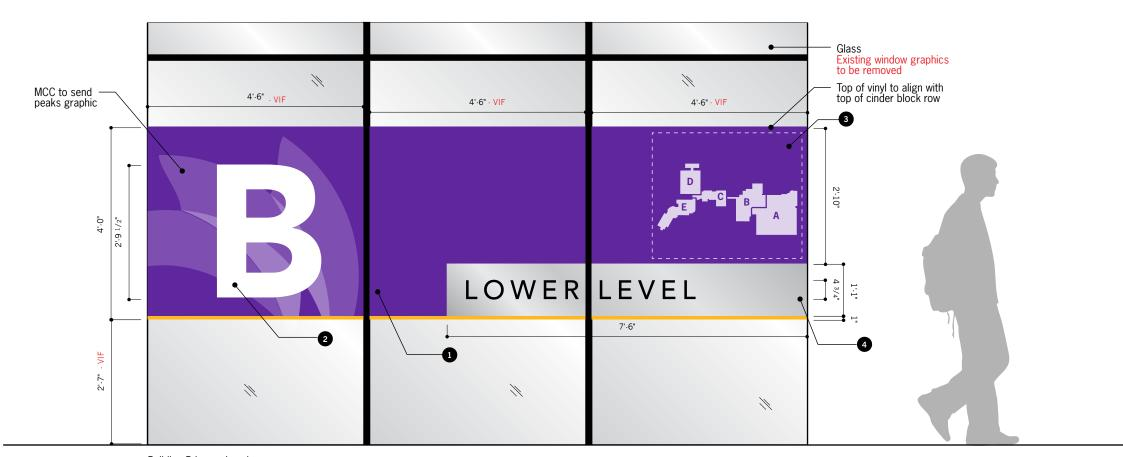
3 Graphic Panel

Custom Full-Color Artwork, by Designer Digitally Printed Vinyl on 1/4" Acrylic Panel V4 - w/ UV Matte Protective Overlaminate VHB + Silicone Tape Mount to Wall Surface

4 Level ID Panel

1/4" Thk. Acrylic Panel, Paint P3 All Surfaces w/ Cut + Applied Vinyl Lettering - Match V1 VHB + Silicone Tape Mount to Wall Surface





Building B Lower Level Sign Location - B175.04 - B1.1

NOT AN EXACT ELEVATION Scale: 1/2" = 1'-0"



Building Entry Wall

SPECIFICATIONS

1 Wall Graphic

Custom Full-Color Artwork, by Designer Digitally Printed Vinyl for Textured Wall V5 - w/ UV Matte Protective Overlaminate Heat + Roller applied to wall surface - Per manufacturer spec.

2 ID Letter

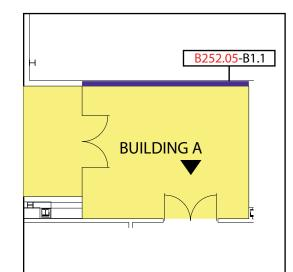
1/2" Thk. Cut Acrylic Letter 1st surface P95 frosted finish on face, 2nd Surface Backpainted - Paint P4 VHB + Silicone Tape Mount to Wall Surface

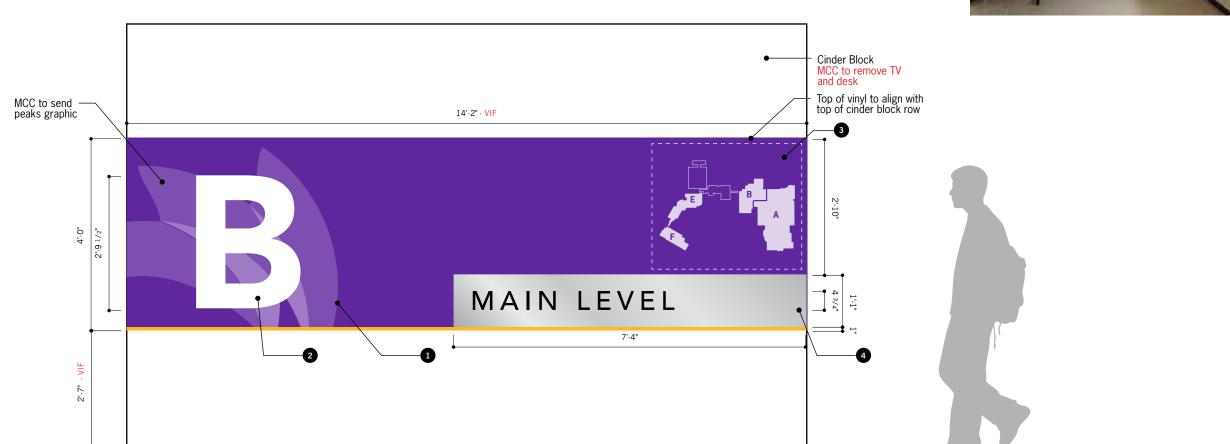
3 Graphic Panel

Custom Full-Color Artwork, by Designer Digitally Printed Vinyl on 1/4" Acrylic Panel V4 - w/ UV Matte Protective Overlaminate VHB + Silicone Tape Mount to Wall Surface

4 Level ID Panel

1/4" Thk. Acrylic Panel, Paint P3 All Surfaces w/ Cut + Applied Vinyl Lettering - Match V1 VHB + Silicone Tape Mount to Wall Surface





Building B Main Level Sign Location - B252.05-B1.1

NOT AN EXACT ELEVATION Scale: 1/2" = 1'-0"

Page

6.18

Building Entry Wall

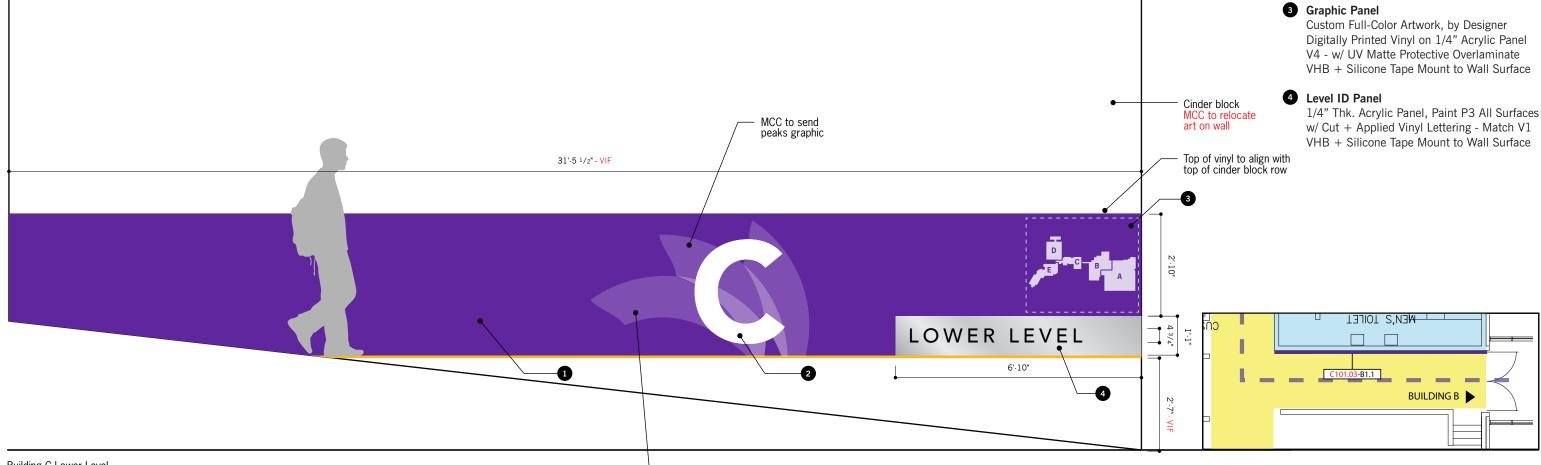
SPECIFICATIONS

1 Wall Graphic

Custom Full-Color Artwork, by Designer Digitally Printed Vinyl for Textured Wall V5 - w/ UV Matte Protective Overlaminate Heat + Roller applied to wall surface - Per manufacturer spec.

2 ID Letter

1/2" Thk. Cut Acrylic Letter 1st surface P95 frosted finish on face, 2nd Surface Backpainted - Paint P4 VHB + Silicone Tape Mount to Wall Surface



Building C Lower Level Sign Location - C101.03 - B1.1

NOT AN EXACT ELEVATION Scale: 3/8" = 1'-0"

Handraill across wall

Building Entry Wall



SPECIFICATIONS

1 Wall Graphic

Custom Full-Color Artwork, by Designer Digitally Printed Vinyl for Textured Wall V5 - w/ UV Matte Protective Overlaminate Heat + Roller applied to wall surface - Per manufacturer spec.

2 ID Letter

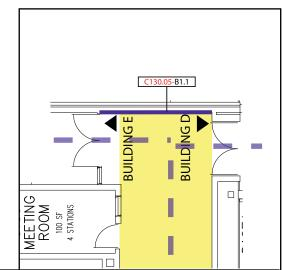
1/2" Thk. Cut Acrylic Letter 1st surface P95 frosted finish on face, 2nd Surface Backpainted - Paint P4 VHB + Silicone Tape Mount to Wall Surface


3 Graphic Panel

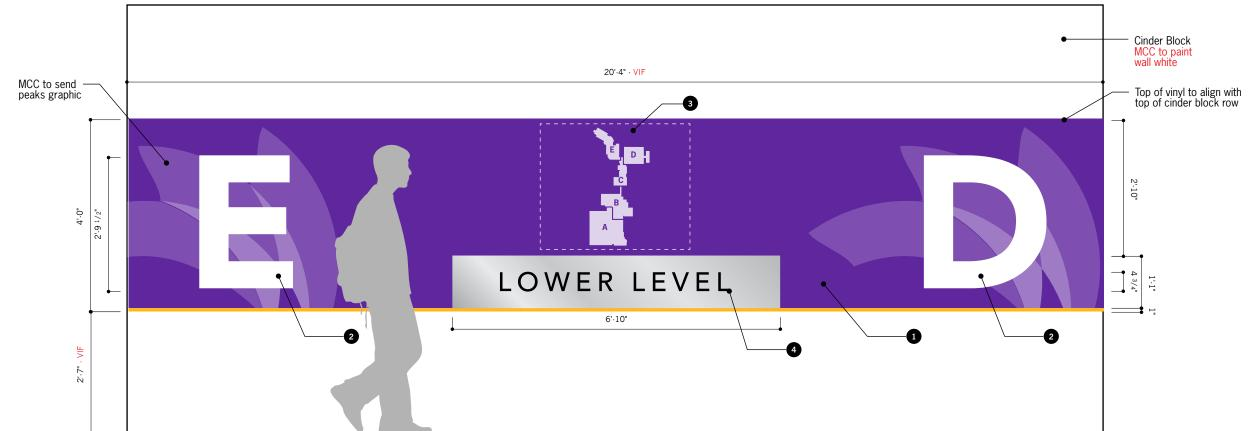
Custom Full-Color Artwork, by Designer Digitally Printed Vinyl on 1/4" Acrylic Panel V4 - w/ UV Matte Protective Overlaminate VHB + Silicone Tape Mount to Wall Surface

4 Level ID Panel

1/4" Thk. Acrylic Panel, Paint P3 All Surfaces w/ Cut + Applied Vinyl Lettering - Match V1 VHB + Silicone Tape Mount to Wall Surface







Building C Lower Level Sign Location - C130.05-B1.1

NOT AN EXACT ELEVATION Scale: 1/2" = 1'-0"

Building Entry Wall

SPECIFICATIONS

1 Wall Graphic *

Custom Full-Color Artwork, by Designer Digitally Printed Vinyl for Textured Wall V5 - w/ UV Matte Protective Overlaminate Heat + Roller applied to wall surface - Per manufacturer spec.

2 ID Letter

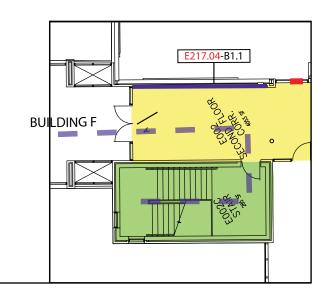
1/2" Thk. Cut Acrylic Letter 1st surface P95 frosted finish on face, 2nd Surface Backpainted - Paint P4 VHB + Silicone Tape Mount to Wall Surface

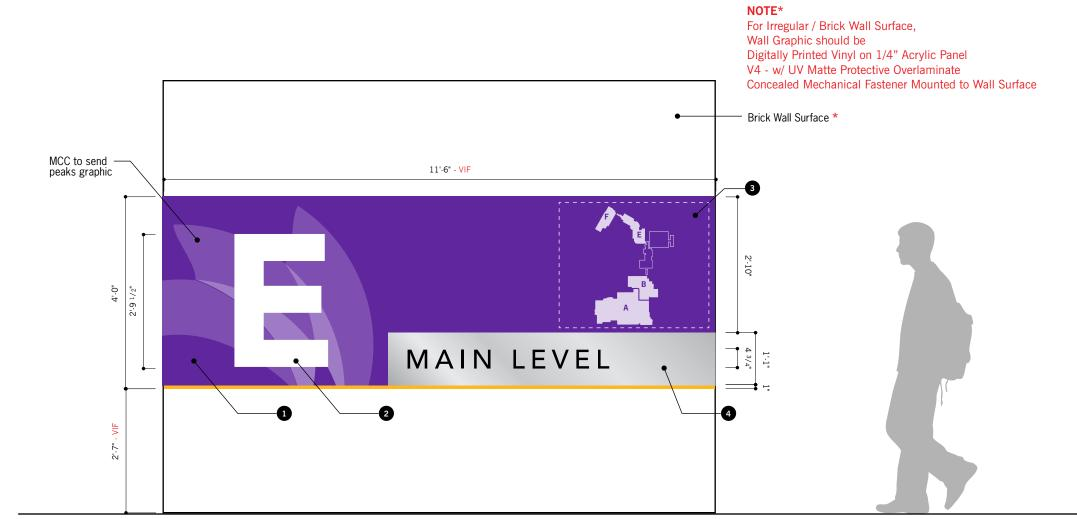
3 Graphic Panel

Custom Full-Color Artwork, by Designer Digitally Printed Vinyl on 1/4" Acrylic Panel V4 - w/ UV Matte Protective Overlaminate VHB + Silicone Tape Mount to Wall Surface

4 Level ID Panel

1/4" Thk. Acrylic Panel, Paint P3 All Surfaces w/ Cut + Applied Vinyl Lettering - Match V1 VHB + Silicone Tape Mount to Wall Surface





Building E Main Level Sign Location - E217.04-B1.1

NOT AN EXACT ELEVATION Scale: 1/2" = 1'-0"

Page

Building Entry Wall

SPECIFICATIONS

1 Wall Graphic

Custom Full-Color Artwork, by Designer Digitally Printed Vinyl for Textured Wall V5 - w/ UV Matte Protective Overlaminate Heat + Roller applied to wall surface - Per manufacturer spec.

2 ID Letter

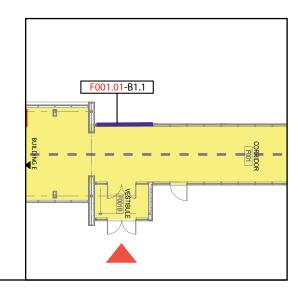
1/2" Thk. Cut Acrylic Letter
1st surface P95 frosted finish on face,
2nd Surface Backpainted - Paint P4
VHB + Silicone Tape Mount to Wall Surface

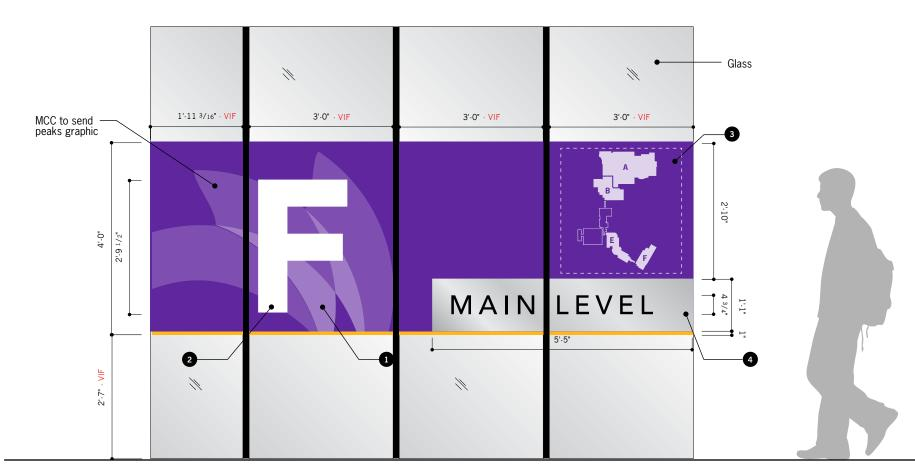
3 Graphic Panel

Custom Full-Color Artwork, by Designer Digitally Printed Vinyl on 1/4" Acrylic Panel V4 - w/ UV Matte Protective Overlaminate VHB + Silicone Tape Mount to Wall Surface

4 Level ID Panel

1/4" Thk. Acrylic Panel, Paint P3 All Surfaces w/ Cut + Applied Vinyl Lettering - Match V1 VHB + Silicone Tape Mount to Wall Surface





Building F Main Level Sign Location - F001.01-B1.1

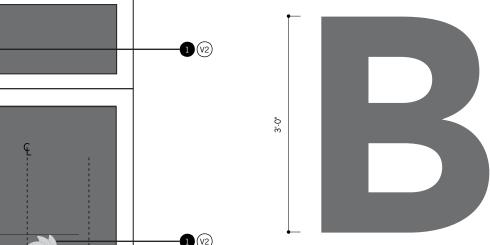
NOT AN EXACT ELEVATION Scale: 1/2" = 1'-0"

Page

Vinyl - Exterior Door

SPECIFICATIONS

1 Door Vinyls
Cut Out Vinyl Material: V3
Mounting: Second Surface Applied



ELEVATION - V1 Scale: 3/4" = 1'-0"

B4

ELEVATION - V2 Scale: 3/4" = 1'-0"

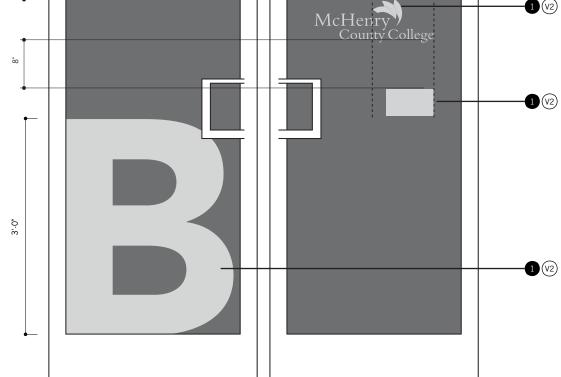
McHenry County College

ELEVATION - V3 Scale: 3/4" = 1'-0"



TBD

ELEVATION - V4 Scale: 3/4" = 1'-0"



ELEVATION - V1 - V1.4 w/ Typical Specifications Scale: 3/4" = 1'-0"

A101

Admissions

Recruitment

Financial Aid and

Veteran Benefits

Office of

7 3/4"

ELEVATION - Plan View

Scale: 1:2

Sign Type D1

Department ID

SPECIFICATIONS

Header Panel

Material: 3/16" Thk. Acrylic Printing: Custom Rule Line · Match D2 Color: Painted · Match P1 Mounting: Secure to Back Plate w/ removable fasteners

mounting. Coours to Each 1

2 ADA Panel

Material: 1/16" Thk. Photopolymer Printing: Raised Copy Only · Match D3 Color: Painted · Match P3 Mounting: Laminated to Header Panel

ADA Copy - Lettering

Raised Photopolymer Typeface: T1/T2 Size: 1" Cap Height Case: Upper Case Only Tracking: +75

B ADA Copy - Braille

Raised Photopolymer, Redundant Grade 2 Braille Copy Color: Match ADA Insert

3 Paper Insert Lens

Material: 1/16" Thk. Clear Non-Glare Acrylic Color: Mask + Spray 2nd Surface Band - Match P4 Mounting: 1/16" D/F Tape Mount to Insert Backer

Paper Insert

Color: A00 White, Per Sign Standard

4 Insert Copy

Laser Printed Graphics - See Graphic Layouts Color: S1
Typeface: T2

yperace. 12

Size: 1/2" Cap Height Case: Upper/Lower

Tracking: 0

5 Paper Insert Backer

Material: 1/16" Thk. Acrylic Color: Paint P4 - All Surfaces Mounting: Laminated to Back Plate

6 Back Plate

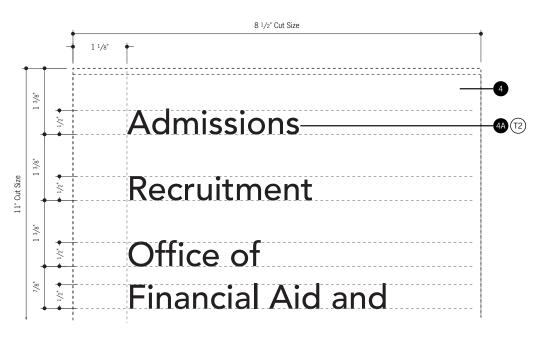
Material: 1/4" Thk. #2025 Opaque Black Acrylic Mounting: Concealed Mechanical Fasteners to Wall

Paper Holder

Product: NMS Notifier - by APCO Color: Paint P4 - All Surfaces Mounting: 1/8" VHB Tape to Wall Surface as reqd.

7 3/4° Cut Size 2 P3 2A T2 2A T1 2B

GRAPHIC LAYOUT - ADA INSERT Scale: 1:2



GRAPHIC LAYOUT - D1 - PAPER INSERT Scale: 1:2

McHenry County College

Scale: 1:2

ELEVATION - D1 w/ Typical Specifications

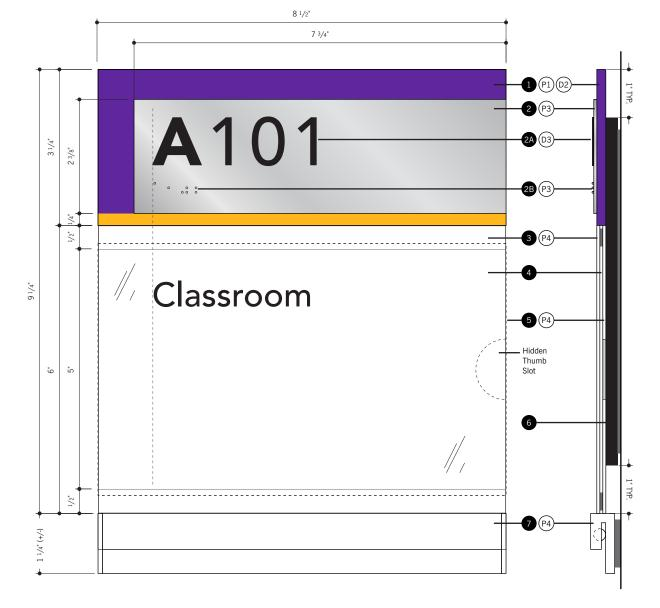
- 5 (P4)-

Scale: 1:2


Sign Type D2

Classroom ID


ELEVATION - Plan View



ELEVATION - D2 w/ Typical Specifications Scale: 1:2



GRAPHIC LAYOUT - ADA INSERT Scale: 1:2



GRAPHIC LAYOUT - D2 - PAPER INSERT Scale: 1:2

SPECIFICATIONS

Header Panel

Material: 3/16" Thk. Acrylic Printing: Custom Rule Line - Match D2 Color: Painted - Match P1 Mounting: Secure to Back Plate w/ removable fasteners

2 ADA Panel

Material: 1/16" Thk. Photopolymer Printing: Raised Copy Only - Match D3 Color: Painted - Match P3 Mounting: Laminated to Header Panel

ADA Copy - Lettering

Raised Photopolymer Typeface: T1/T2 Size: 1" Cap Height Case: Upper Case Only Tracking: +75

B ADA Copy - Braille

Raised Photopolymer, Redundant Grade 2 Braille Copy Color: Match ADA Insert

3 Paper Insert Lens

Material: 1/16" Thk. Clear Non-Glare Acrylic Color: Mask + Spray 2nd Surface Band - Match P4 Mounting: 1/16" D/F Tape Mount to Insert Backer

Color: A00 White, Per Sign Standard

4A Insert Copy

Laser Printed Graphics - See Graphic Layouts Color: S1 Typeface: T2 Size: 1/2" Cap Height

Case: Upper/Lower Tracking: 0

5 Paper Insert Backer

Material: 1/16" Thk. Acrylic Color: Paint P4 - All Surfaces Mounting: Laminated to Back Plate

6 Back Plate

Material: 1/4" Thk. #2025 Opaque Black Acrylic Mounting: Concealed Mechanical Fasteners to Wall

Paper Holder

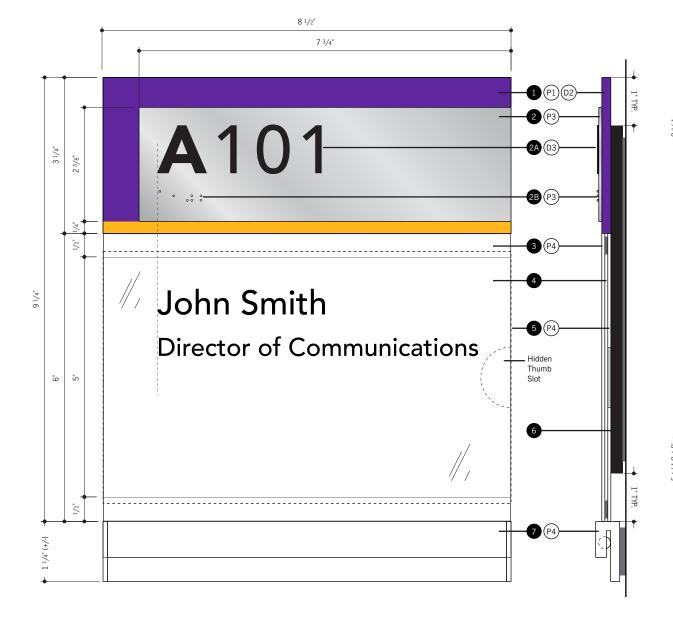
Product: NMS Notifier - by APCO Color: Paint P4 - All Surfaces Mounting: 1/8" VHB Tape to Wall Surface as reqd.

6.25


Sign Type D3

Office ID

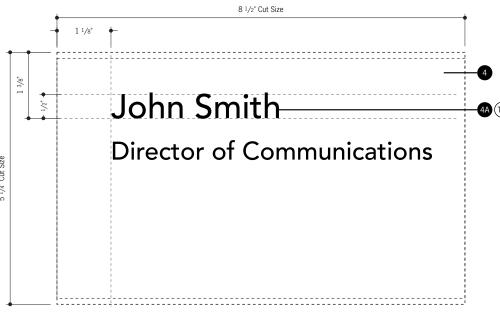




ELEVATION - D3 w/ Typical Specifications Scale: 1:2



GRAPHIC LAYOUT - ADA INSERT Scale: 1:2



GRAPHIC LAYOUT - D3 - PAPER INSERT Scale: 1:2

SPECIFICATIONS

Header Panel

Material: 3/16" Thk. Acrylic Printing: Custom Rule Line - Match D2 Color: Painted - Match P1 Mounting: Secure to Back Plate w/ removable fasteners

2 ADA Panel

Material: 1/16" Thk. Photopolymer Printing: Raised Copy Only - Match D3 Color: Painted - Match P3 Mounting: Laminated to Header Panel

ADA Copy - Lettering

Raised Photopolymer Typeface: T1/T2 Size: 1" Cap Height Case: Upper Case Only Tracking: +75

B ADA Copy - Braille

Raised Photopolymer, Redundant Grade 2 Braille Copy Color: Match ADA Insert

3 Paper Insert Lens

Material: 1/16" Thk. Clear Non-Glare Acrylic Color: Mask + Spray 2nd Surface Band - Match P4 Mounting: 1/16" D/F Tape Mount to Insert Backer

Color: A00 White, Per Sign Standard

4 Insert Copy

Laser Printed Graphics - See Graphic Layouts Color: S1 Typeface: T2

Size: 1/2" Cap Height Case: Upper/Lower Tracking: 0

5 Paper Insert Backer Material: 1/16" Thk. Acrylic Color: Paint P4 - All Surfaces Mounting: Laminated to Back Plate

6 Back Plate

Material: 1/4" Thk. #2025 Opaque Black Acrylic Mounting: Concealed Mechanical Fasteners to Wall

7 Paper Holder

Product: NMS Notifier - by APCO Color: Paint P4 - All Surfaces Mounting: 1/8" VHB Tape to Wall Surface as reqd.

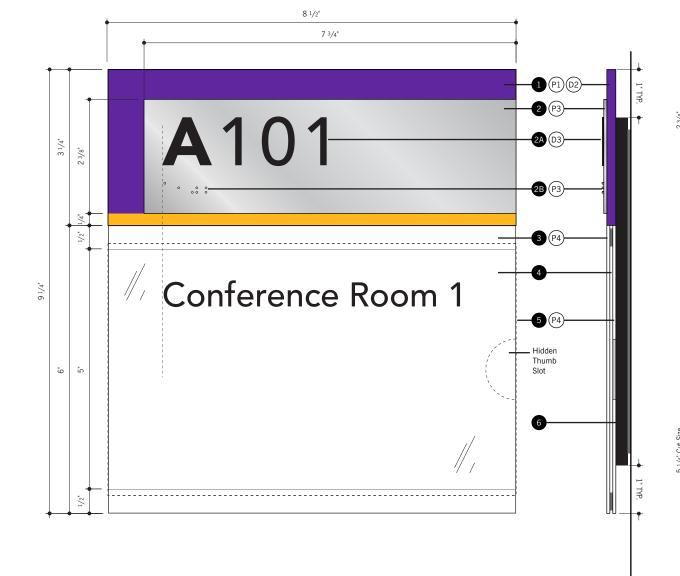
Page

Scale: 1:2


Sign Type D4

Conference ID

ELEVATION - Plan View



ELEVATION - D4 w/ Typical Specifications Scale: 1:2



GRAPHIC LAYOUT - ADA INSERT Scale: 1:2



GRAPHIC LAYOUT - D4 - PAPER INSERT Scale: 1:2

SPECIFICATIONS

Header Panel

Material: 3/16" Thk. Acrylic Printing: Custom Rule Line - Match D2 Color: Painted - Match P1 Mounting: Secure to Back Plate w/ removable fasteners

2 ADA Panel

Material: 1/16" Thk. Photopolymer Printing: Raised Copy Only - Match D3 Color: Painted - Match P3 Mounting: Laminated to Header Panel

ADA Copy - Lettering

Raised Photopolymer Typeface: T1/T2 Size: 1" Cap Height Case: Upper Case Only Tracking: +75

B ADA Copy - Braille

Raised Photopolymer, Redundant Grade 2 Braille Copy Color: Match ADA Insert

3 Paper Insert Lens

Material: 1/16" Thk. Clear Non-Glare Acrylic Color: Mask + Spray 2nd Surface Band - Match P4 Mounting: 1/16" D/F Tape Mount to Insert Backer

Color: A00 White, Per Sign Standard

4A Insert Copy

Laser Printed Graphics - See Graphic Layouts Color: S1 Typeface: T2 Size: 1/2" Cap Height

Case: Upper/Lower Tracking: 0

5 Paper Insert Backer

Material: 1/16" Thk. Acrylic Color: Paint P4 - All Surfaces Mounting: Laminated to Back Plate

6 Back Plate

Material: 1/4" Thk. #2025 Opaque Black Acrylic Mounting: Concealed Mechanical Fasteners to Wall

7 Paper Holder

Product: NMS Notifier - by APCO Color: Paint P4 - All Surfaces Mounting: 1/8" VHB Tape to Wall Surface as reqd.

Page

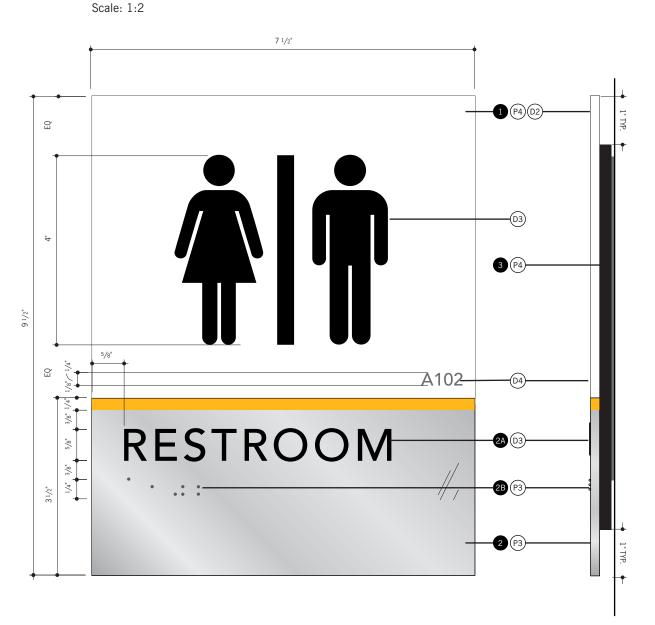
6.27

Sign Type D5

Restroom ID



ELEVATION - Plan View



ELEVATION - D5 w/ Typical Specifications Scale: 1:2

SPECIFICATIONS

Symbol Panel

Material: 3/16" Thk. Acrylic Color: Painted - Panel and edges painted P4 Printing: Match D3 / D4

Mounting: Secure to Back Plate w/ removable fasteners

2 ADA Panel

Material: 3/16" Thk. Photopolymer Printing: Raised Copy Only - Match D3 Color: Painted - Match P3 Rule Line: Mask + Spray - Paint P2

Mounting: Secure to Back Plate w/ removable fasteners

ADA Copy - Lettering

Raised Photopolymer Typeface: T1/T2 Size: 5/8" Cap Height Case: Upper Case Only Tracking: +75

ADA Copy - Braille

Raised Photopolymer, Redundant Grade 2 Braille Copy Color: Match ADA Insert

Back Plate

Material: 1/4" Thk. #2025 Opaque Black Acrylic Mounting: Concealed Mechanical Fasteners to Wall

BOH ID

SPECIFICATIONS

ADA Panel

Material: 3/16" Thk. Photopolymer Printing: Raised Copy Only - Match D3 Color: Painted - Panel and edges Match P3 Rule Line: Mask + Spray - Paint P2

Mounting: VHB Tape + Silicone to Wall Surface as regd.

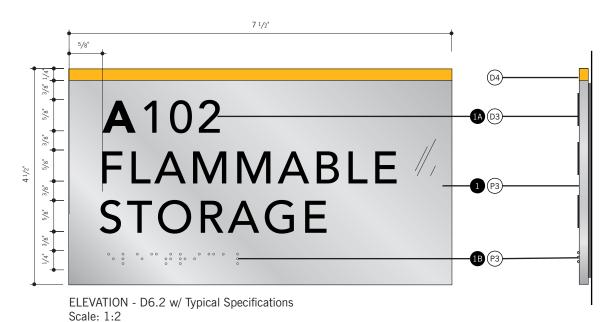
ADA Copy - Lettering


Raised Photopolymer Typeface: T1/T2 Size: 5/8" Cap Height Case: Upper Case Only Tracking: +75

IB ADA Copy - Braille

Raised Photopolymer, Redundant Grade 2 Braille Copy Color: Match ADA Panel







Scale: 1:2

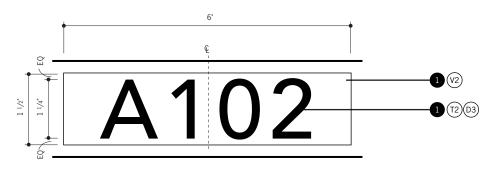
Sign Type D8

Room Number Tag

SPECIFICATIONS

Room ID Sticker
Material: V2

Type: T2 Print: Match to D3



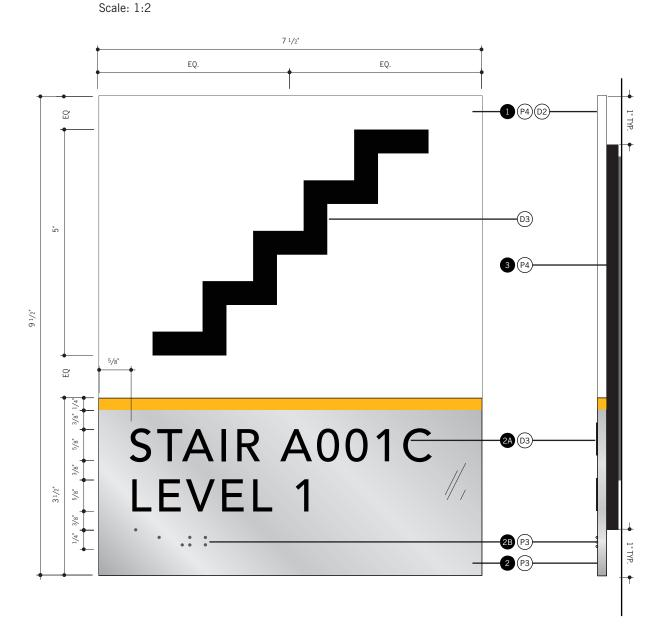
D8 - ROOM ID Scale: 1:2

Sign Type R1

Stair ID



ELEVATION - Plan View



ELEVATION - R1 w/ Typical Specifications Scale: 1:2

SPECIFICATIONS

Symbol Panel

Material: 3/16" Thk. Acrylic Color: Painted - Panel and edges painted P4 Printing: Match D3 / D4

Mounting: Secure to Back Plate w/ removable fasteners

2 ADA Panel

Material: 3/16" Thk. Photopolymer Printing: Raised Copy Only - Match D3 Color: Painted - Match P3

Rule Line: Mask + Spray - Paint P2

Mounting: Secure to Back Plate w/ removable fasteners

ADA Copy - Lettering

Raised Photopolymer Typeface: T1/T2 Size: 5/8" Cap Height Case: Upper Case Only Tracking: +75

2B ADA Copy - Braille

Raised Photopolymer, Redundant Grade 2 Braille Copy Color: Match ADA Insert

Back Plate

Material: 1/4" Thk. #2025 Opaque Black Acrylic Mounting: Concealed Mechanical Fasteners to Wall

Stair ID - Interior

SPECIFICATIONS

ADA Panel

Material: 3/16" Thk. Acrylic Color: Painted - Panel and edges painted P4 Printing: Match D1 Mounting: Laminated to Back Plate

2 ADA Copy - Lettering

Raised Photopolymer Typeface: T1/T2 Size: 5/8" Cap Height Case: Upper Case Only Tracking: +75

ADA Copy - Braille

Raised Photopolymer, Redundant Grade 2 Braille Copy Color: Match ADA Panel

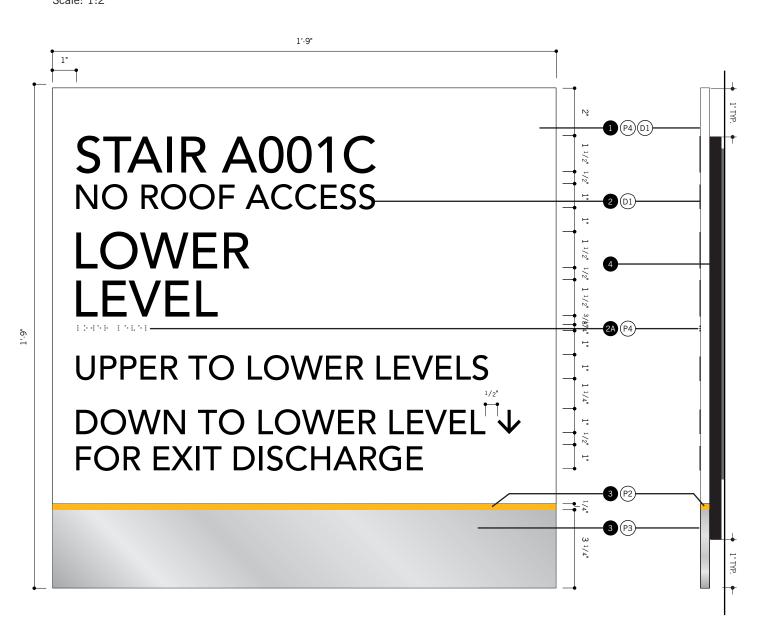
3 Accent Panel

Material: 3/16" Thk. Acrylic Color: Painted · Panel and edges painted P3 Rule: Painted · Mask + Spray edges painted P2 Mounting: Laminated to Back Plate

4 Back Plate

Material: 1/4" Thk. #2025 Opaque Black Acrylic Mounting: Concealed Mechanical Fasteners to Wall





ELEVATION - R2 w/ Typical Specifications Scale: 1:4

Sign Type R3

Area of Rescue ID - Overhead

SPECIFICATIONS

Sign Face

Material: 1/4" Thk. Acrylic Color: Backpainted - Match P4 Rule Line: Mask + Spray 1/4" H - Match P2 Mounting: D/F Tape Mount to Sign Frame

2 Sign Copy

Cut + Applied Vinyl Color: Match V1

Vector Artwork, See Graphic Standards Size: 2 1/2" High

2B Typeface: T2 Size: 2" Cap Height

Case: Upper/Lower Tracking: 0


2c Typeface: T2 Size: 1 1/2" Cap Height Case: Upper Case Tracking: +200

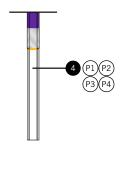
Header

Material: 1/4" Thk. Acrylic Color: Painted - Match P1 Accent: Mask + Spray - Paint P3 Mounting: D/F Tape Mount to Sign Frame

4 Sign Frame

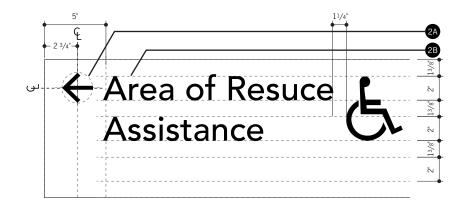
Material: 1" x 1" Aluminum Tube Fabrication: Mitre-Cut + Welded Construction Color: Mask + Spray Per Detail Drawing Mounting: Flush-Mounted to Ceiling

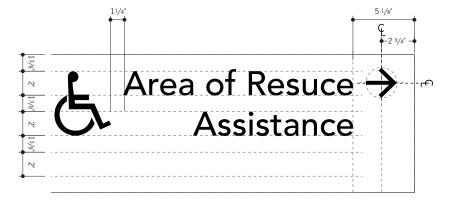




ELEVATION - R3 w/ Typical Specifications

SIDE ELEVATION Scale: 1'' = 1' - 0''





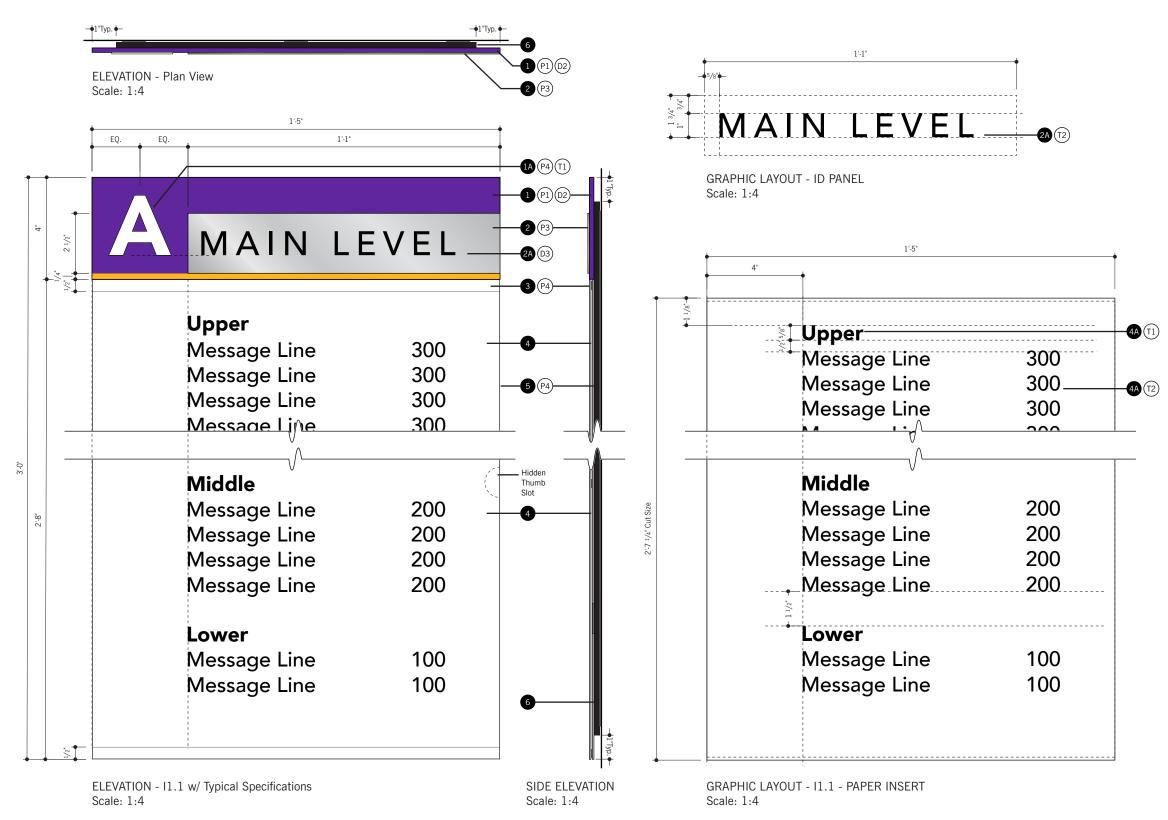
GRAPHIC LAYOUT (Left Aligned) Scale: $1 \frac{1}{2} = 1' - 0''$

8900 U.S. Highway 14

Scale: 1'' = 1' - 0''

GRAPHIC LAYOUT (Right Aligned) Scale: $1 \frac{1}{2} = 1' - 0''$

Directory - Wall Mounted



SPECIFICATIONS

Header Panel

Material: 3/16" Thk. Acrylic Printing: Custom Rule Line - Match D2

Color: Painted - Match P1

Mounting: Secure to Back Plate w/ removable fasteners

Header Lettering

Material: 1/16"Laser-Cut + Adhesive-Backed Acrylic

Typeface: T1

Size: 2 1/2" Cap Height Case: Upper Case Only

Tracking: 0

Mounting: Laminated to Header Panel

2 **ID Panel**

Material: 1/16" Thk. Acrylic

Printing: Direct Substrate Printed - Match D3

Color: Painted - Match P3

Mounting: Laminated to Header Panel

ID Lettering

Typeface: T2 Size: 1" Cap Height Case: Upper Case Only Tracking: +200

Paper Insert Lens

Material: 1/16" Thk. Clear Non-Glare Acrylic Color: Mask + Spray 2nd Surface Band - Match P4 Mounting: 1/16" D/F Tape Mount to Insert Backer

4 Paper Insert

Color: A00 White, Per Sign Standard

4A Insert Copy

Laser Printed Graphics - See Graphic Layouts

Typeface: T1 Header / T2 Listing Size: 5/8" Cap Height

Case: Upper/Lower Tracking: 0

Paper Insert Backer

Material: 1/16" Thk. Acrylic Color: Paint P4 - All Surfaces Mounting: Laminated to Back Plate

Material: 1/4" Thk. #2025 Opaque Black Acrylic Mounting: Concealed Mechanical Fasteners to Wall

Sign Type I4.1/I4.2

Insert Holders - Wall Mounted

SPECIFICATIONS

Paper Insert Lens

Material: 1/16" Thk. Clear Non-Glare Acrylic Color: Mask + Spray 2nd Surface Band - Match P3 Mounting: 1/16" D/F Tape Mount to Insert Backer

Color: A00 White, Per Sign Standard

2A Insert Copy Laser Printed Graphics - by Client

3 Paper Insert Backer

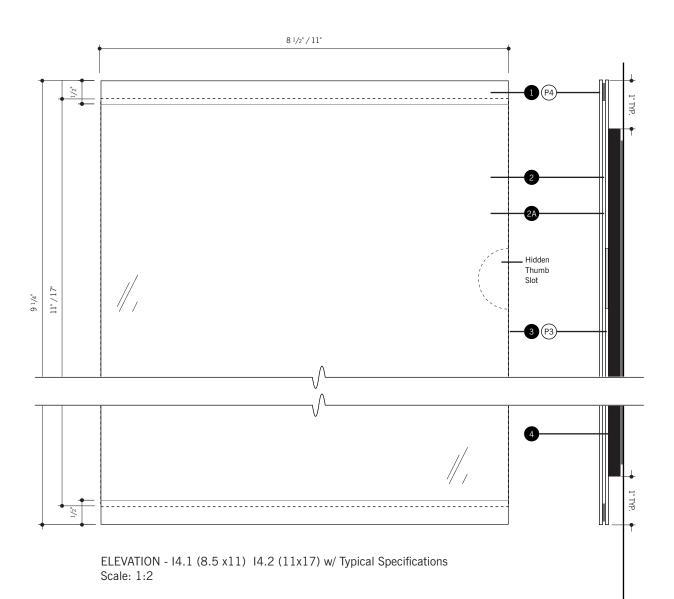
Material: 1/16" Thk. Acrylic Color: Paint P3 - All Surfaces Mounting: Laminated to Back Plate

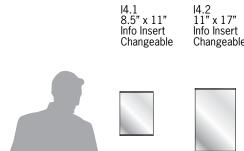
4 Back Plate


Material: 1/4" Thk. #2025 Opaque Black Acrylic Mounting: Concealed Mechanical Fasteners to Wall



ELEVATION - Plan View Scale: 1:2







Sign Type P5.3

Parking Lot Banner - Pole Mounted

SPECIFICATIONS

1 SIGN TRIANGLE

Material: Fabricated aluminum, 3-sided as shown Background Process: Surface painted, all exposed areas Colors: Mask + Spray - As Noted

Artwork: By Designer Illuminated: No

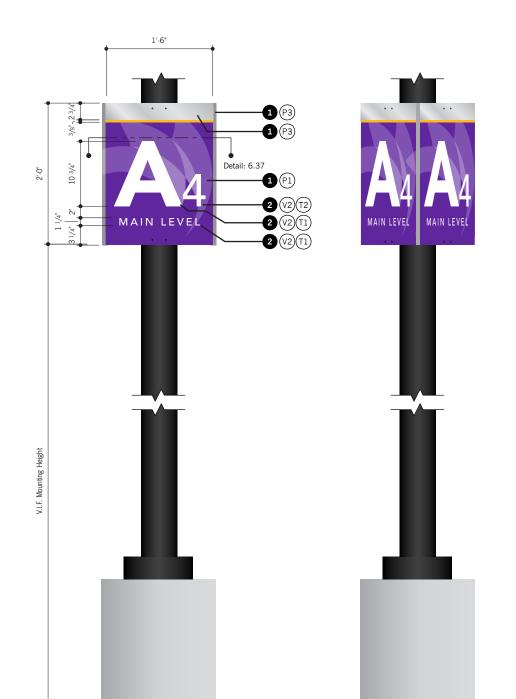
Mounting: Connects to existing light posts with Custom fabricated aluminum Mounting Channel(s) + Bracket(s)

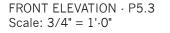
2 ID NUMBER

Surface applied vinyl, all faces - Match V2

Typeface: As noted Copy Height: 10.75" Tall

Tracking: 0





SIDE ELEVATION - P5.3 Scale: 3/4" = 1'-0"













GRAPHIC VARIANTS Scale: NTS



Sign Type P5.3

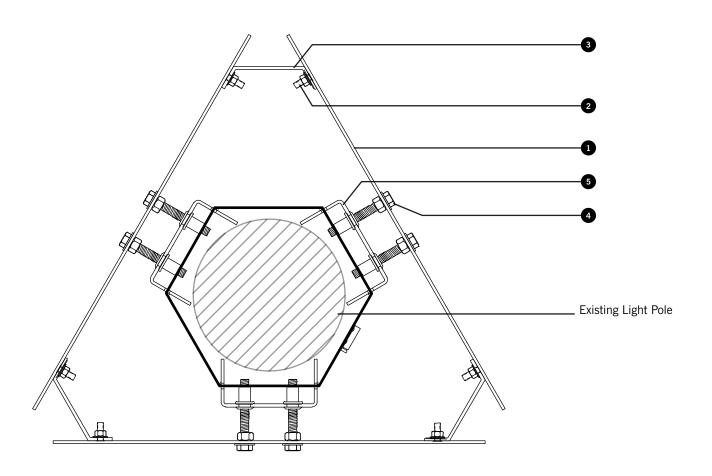
Parking Lot Banner - Pole Mounted

SPECIFICATIONS

- 1 Sign Face 1/8" thk. aluminum panel Paint all surfaces - Per Elevation Detail
- 2 Corner Fastener(s) 1/4"-20 Weld Stud at rear or Sign Face w/ Nut + Washer
- 3 Corner Channel Bracket 1/8" thk. break formed aluminum channel Paint P3
- 4 Sign Face Fastener(s) S.S. Hex Head Mounting Bolt, 3/8"-16-Thread w/ Rivet-Nut, Nut + Washer. Bolt length may vary per Lamp Post diameter. Paint to match Sign Face
- Mounting Channel(s) 2" x 4" x 1/8" break formed aluminum channel

GENERAL NOTES

- A. Sign Faces to have absolutely no "oil-canning"
- B. All painted finishes to have satin or eggshell finish, unless
- C. All panels to have finished edges with color that wraps
- D. All drawings to be stamped and scaled by a licensed engineer.



A SECTION - PLAN VIEW - P5.3 Scale: 3"= 1'- 0"